## Threaded and Flanged (Dry-dial magnetic coupling)





info@createflow.cz www.createflow.cz



Craete Flow s.r.o.

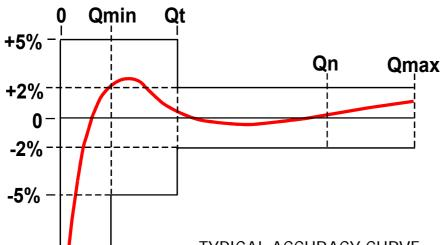
tel: +420 722 712 652 innovation > technology > future

## Threaded

#### (Dry-dial magnetic coupling)

The meters wich we offer have high precision and sensitivity according to CEE standard requirements. Their plastic and metallic parts, in particular those in contact with water, comply with current regulations and are subject to extensive checks and controls.

### Threaded water meters





#### TYPICAL ACCURACY CURVE

#### Hydraulic data

Size	mm		13	20	25	30	40	50
5120			1/2	3/4	1	1 1/4	1 1/2	2
Max flow (short period)	Qmax	m³/h	3	5	7	10	20	30
Nominal flow	Qn	m³/h	1,5	2,5	3,5	5	10	15
Min flow (accuracy ±5%)	Qmin	l/h	30	50	70	100	200	450
Transition flow (accuracy ±2%)	Qt	l/h	120	200	280	400	800	3000
Maximum reading		m <sup>3</sup>	10.000	10.000	100.000	100.000	100.000	100.000

#### Models

TC1 Series			code			
	inch	mm	4 pulse/l	1 pulse/l		
١S	1/2	13	WMT013C1D0	WMT013C1A0		
101.	3/4	20	WMT020C1D0	WMT020C1A0		
CONNECTIONS	1	25	WMT025C1D0	WMT025C1A0		
NN	1 1/4	30	WMT030C1D0	WMT030C1A0		
S	1 1/2	40	WMT040C1D0	WMT040C1A0		
	2	50	WMT050C1D0	WMT050C1A0		

Single jet water meter, dry dial, roller reading for cold water up to 30 °C

#### Models

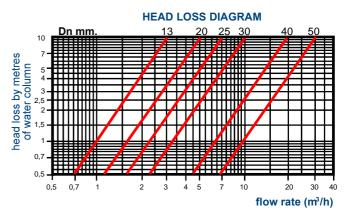
TCO Series		code		
inch	mm	without pulse sender		
1/2	13	WMT013C000		
3/4	20	WMT020C000		
1	25	WMT025C000		
1 1/4	30	WMT030C000		
1 1/2	40	WMT040C000		
2	50	WMT050C000		
	1/2 3/4 1 1 1/4 1 1/2	1/2 13   3/4 20   1 25   1 1/4 30   1 1/2 40		

Single jet water meter, dry dial, roller reading for cold water up to 30  $^\circ\mathrm{C}$ 

#### Models

TH1 <sup>Series</sup>			code			
	inch	mm	4 pulse/l	1 pulse/l		
۲s	1/2	13	WMT013H1D0	WMT013H1A0		
101	3/4	20	WMT020H1D0	WMT020H1A0		
CONNECTIONS	1	25	WMT025H1D0	WMT025H1A0		
NN	1 1/4	30	WMT030H1D0	WMT030H1A0		
U U	1 1/2	40	WMT040H1D0	WMT040H1A0		
	2	50	WMT050H1D0	WMT050H1A0		

Single jet water meter, dry dial, roller reading for hot water up to 90 °C



tel: +420 722 712 652 info@createflow.cz www.createflow.cz

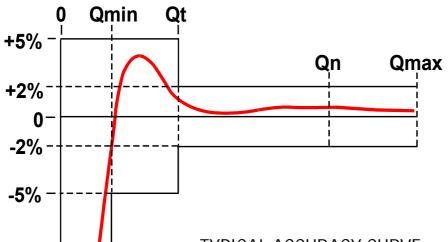
innovation > technology > future

Craete Flow s.r.o.

# (Dry-dial magnetic coupling) - WOLTMANN Series

The meters wich we offer have high precision and sensitivity according to CEE standard requirements. Their plastic and metallic parts, in particular those in contact with water, comply with current regulations and are subject to extensive checks and controls.

### Flanged water meter





#### TYPICAL ACCURACY CURVE

#### Hydraulic data

Size	DN inch		50	65	80	100	150
5126			2	2 1⁄2	3	4	6
Max flow (short period)	Qmax	m³/h	30	50	80	120	300
Nominal flow	Qn	m³/h	15	25	40	60	150
Min flow (accuracy ±5%)	Qmin	m³/h	0.55	0.6	0.7	1.2	3
Transition flow (accuracy ±2%)	Qt	m³/h	2	4	4	6	12
Maximum reading		m <sup>3</sup>	10.000	10.000	100.000	100.000	100.000
Starting flow		m³/h	0.2	0.25	0.25	0.3	1.7
Weight		kg	12.5	13	15.5	19.5	40

#### Models

FC Series			code		
10	inch	mm	100 l/pulse	1000 l/pulse	
SNO	2	50	WMF050C1I0		
CTIC	2 1⁄2	65	WMF065C1I0		
NE	3	80	WMF080C1I0		
CONNECTIONS	4	100	WMF100C1I0		
0	6	150		WMF150C1L0	

Woltmann series with dry dial reading and pulse sender, for cold water up to 60 °C


- A high capacity helical vane (Woltmann) type water meter
- FC model for cold water up to 50°C
- It has the advantage that the measuring element may be quickly removed and replaced on-site with a precalibrated measuring mechanism
- No gears in the wet area; only one moving part the impeller in contact with water
- It can be installed in horizontal, vertical or inclined pipelines without any loss of accuracy
- A bold seven figure, straight reading counter, fitted with a pointer for precision readings
- In spite of the advantage of low-flow accuracy, the WARF/WARC features head losses smaller than those usually encountered in this type of meter
- Hydraulic features in line with EEC standards following provision n° 75/33



The Company's policy is one of continuous product improvement and the right is reserved to modify the specifications contained herein without notice

Craete Flow s.r.o.

tel: +420 722 712 652 innovation > technology > future





SEKO Asia Pacific SINGAPORE • SEKO China CHINA • SEKO do Brasil BRAZIL • SEKO Dosing Systems USA • SEKO Deutschland GERMANY • SEKO France FRANCE • SEKO Iberica SPAIN SEKO Italia ITALY • OOO SEKO RUSSIA • SEKO Northern Europe DENMARK • SEKO SIETA ROMANIA • SEKO Southern Africa SOUTH AFRICA • SEKO UK UNITED KINGDOM

www.seko.com

info@createflow.cz www.createflow.cz Craete Flow s.r.o.